SKO8



The super mini SK08 – a new dependable rising star in the 0.8 ton class

The most important factor affecting the value of a machine in the 0.8 ton class is its ability to work in narrow spaces. The Kobelco SK08 can enter and work efficiently in even narrower passages than ever before. This new super-compact excavator is a dependable partner for work in residential areas where there are many space restrictions.

PERFORMANCE

Compact yet Big Performance

72.5 centimeters tail swing radius – helpful in small spaces

The tail overhang when swinging is only 30.5 cm. This allows smooth work even right next to a wall.

72.5 cm

Tail overhang 30.5 cm

Maximum 310 mm outside-crawler digging width

A boom swing type is used, providing a maximum 310 mm digging width outside the left crawler (crawler retracted) when the boom is swung 85 degrees to the right. This allows smooth digging of



Equipped with a crawler extension/ retraction mechanism as standard







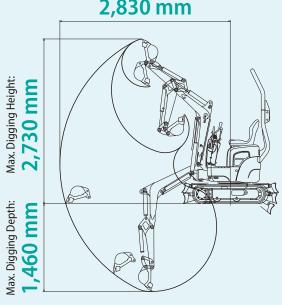
Easily change the dozer blade width

Fasten securely without tools, simply by removing and inserting the pin.

Wide Working Range

The SK08 has plenty of working ranges.

Max. Digging Reach:



10.0 kN powerful bucket digging force

The 7.7 kW high-output engine delivers 10.0 kN $\{1,015 \text{ kgf}\}$ of digging force – the top level of the class.

Sixty-eight centimeters crawler width – the smallest in its class

The slim 730mm wide upper structure allows this machine to enter narrow passages with retracted crawlers. The crawlers can be retracted to 680mm avoid obstacle objects beneath the machine.





Retracted: 680 mm

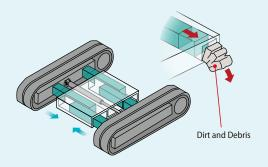




Extended: 840 mm

Self-cleaning/Retractable Crawler Frames

The hydraulic retractable side frames are strong and durable, as well as self-cleaning.



RELIABILITY

Reliable Construction



High stability that will impress the operator while working

Despite the compact body size, the SK08 delivers exceptional body balance. The outer flange-type lower rollers also help ensure high lateral stability.



Preventing damage to hydraulic cylinders and piping







Hose protection cover on back of boom



Boom cylinder protection cover



Dozer cylinder protection cover

Ample legroom for the operator's seat

The floor provides an open foot space that is signicantly large for a different level of comfort.

MAINTENANCE

Easy Maintenance

Easy and time-saving maintenance



Easily visible warning lamps.



Fully opening hood for large access space.



Corrosion-resistant aluminum radiator.



Fuel tank gauge that shows the fuel level at a glance.



Easily checkable hydraulic oil tank gauge.



Fuel filter that allows easy water drainage.

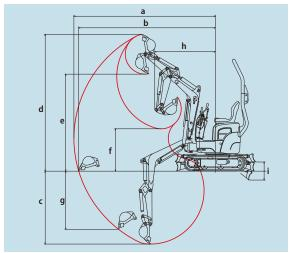


Long-life hydraulic oil with a replacement cycle of 1,000 hours (Photo shows the hydraulic oil port.)

SPECIFICATIONS

MODEL			SK08				
Туре			SK08				
PERFORMANCE							
Bucket Capacity		m³	0.022				
Travel Speed		km/h	1.8				
Swing Speed		min-1 (rpm)	8.4				
Gradeability		% (degree)	58 (30)				
Drawbar Pulling Forc	e	kN	9.8				
Bucket Digging Force	2	kN	10.0				
Arm Crowding Force		kN	5.9				
WEIGHT							
Machine Mass		kg	1,035				
Ground Pressure		kPa	27.9				
Shoe Type			Rubber				
ENGINE							
Model			YANMAR 2TE67L-BV3				
Туре			Vertical type, water cooled, 2-cylinder diesel engine, 4 cycle				
Power Output NET (ISO 9249) kW/min ⁻¹			7.7/2,400				
Max. Torque NET (ISO 9249)	N·m/min-1 (rpm)	31.5/2,000				
Displacement			0.507				
Fuel Tank			9.7				
HYDRAULIC SYSTEM	HYDRAULIC SYSTEM						
Pump			2 Gear pump				
Max. Discharge Flow		L/min	9.8×2				
Relief Valve Setting		MPa	18.1				
Hydraulic Oil Tank (system)		L	5.7 (10.7)				
DOZER BLADE							
Width x Height mm			680/840 × 180				
Working Ranges (height/depth) mm			160/210				
SIDE DIGGING MECHANISM							
Туре			Boom Swing				
Offset Angle	To the left	degree	45				
Oliset Angle	To the righ	t degree	85				

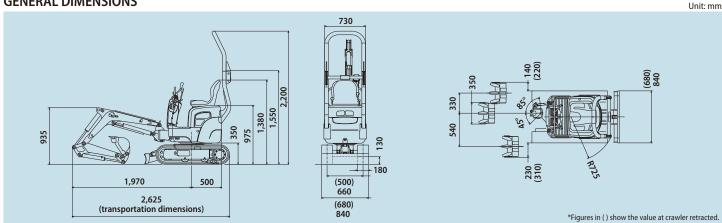
WORKING RANGES



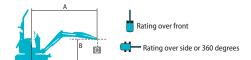
Unit: mm

MODEL	SK08
a- Max. digging reach	2,830
b- Max. digging reach at ground level	2,730
c- Max. digging depth	1,460
d- Max. digging height	2,730
e- Max. dumping clearance	1,940
f- Min. dumping clearance	850
g- Max. vertical wall digging depth	1,160
h- Min. swing radius (at swing)	1,210 (985)
i- Dozer blade (height/depth)	160/210

GENERAL DIMENSIONS



LIFTING CAPACITIES



A: Reach from swing centerline to arm top B: Arm top height above/below ground C: Lifting capacities in kilograms Shoe: Rubber shoe Dozer bl Dozer blade: Up Relief valve setting: 18.1 MPa

SK08		Bucket: without Shoe: 180 mm								
A		Mini		1.5 m		2.0 m		Maxi		
В						-				Radius
2.0 m	kg	_	_	_	_	_	_	190	160	1,860
1.5 m	kg	_	_	*240	200	190	140	150	130	2,220
1.0 m	kg	340	280	250	210	170	140	130	110	2,390
0.5 m	kg	310	230	250	200	170	170	130	110	2,410
G. L.	kg	310	240	230	190	170	140	120	110	2,300
-0.5 m	kg	_	_	250	200	170	130	160	130	2,030
-1.0 m	kg	_	_	_	_	_	_	*230	*210	1,450

- 1. Do not attempt to lift or hold any load that is greater than these lift capacities at their specified lift point radius and heights. Weight of all accessories must be deducted from the above lift capacities
- 2. Lift capacities are based on machine standing on level, firm, and uniform ground. User must make allowance for job conditions such as soft or uneven ground, out of level conditions, side loads, sudden stopping of loads, hazardous conditions, experience of personnel, etc.
- Arm top defined as lift point.
- 4. The above lifting capacities are in compliance with ISO 10567. They do not exceed 87% of hydraulic lifting capacity or 75% of tipping load. Lifting capacities marked with an asterisk (*) are limited by hydraulic capacity rather than tipping load.
- 5. Operator should be fully acquainted with the Operator's and Maintenance Instructions before operating this machine. Rules for safe operation of equipment should be adhered to at all times.

 6. Lift capacities apply to only machine as originally manufactured and normally equipped by KOBELCO CONSTRUCTION MACHINERY CO., LTD.

Note: This catalog may contain attachments and optional equipment that are not available in your area. And it may contain photographs of machines with specifications that differ from those of machines sold in your areas. Please consult your nearest KOBELCO distributor for those items you require. Due to our policy of continuous product improvements all designs and specifications are subject to change without advance notice.

Copyright by KOBELCO CONSTRUCTION MACHINERY CO., LTD. No part of this catalog may be reproduced in any manner without notice.

KOBELCO CONSTRUCTION MACHINERY EUROPE B.V.

Veluwezoom 15 1327 AE Almere The Netherlands www.kobelco-europe.com

Inquiries To:		